

System Operations Report

Stephanie Schwarz

Manager, Markets Coordination

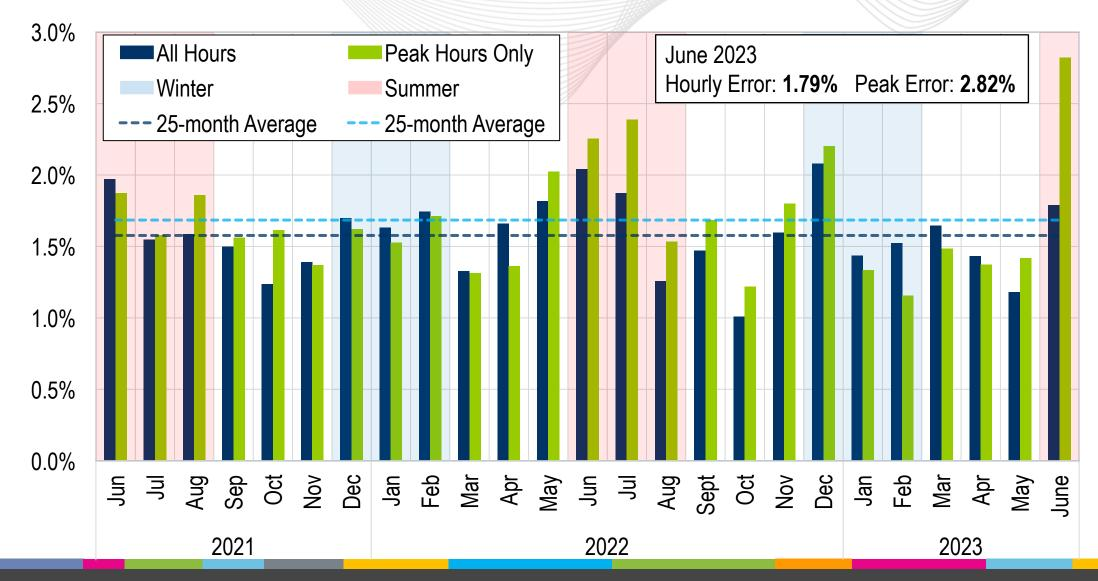
Operating Committee

July 13th, 2023

www.pjm.com | Public PJM©2023

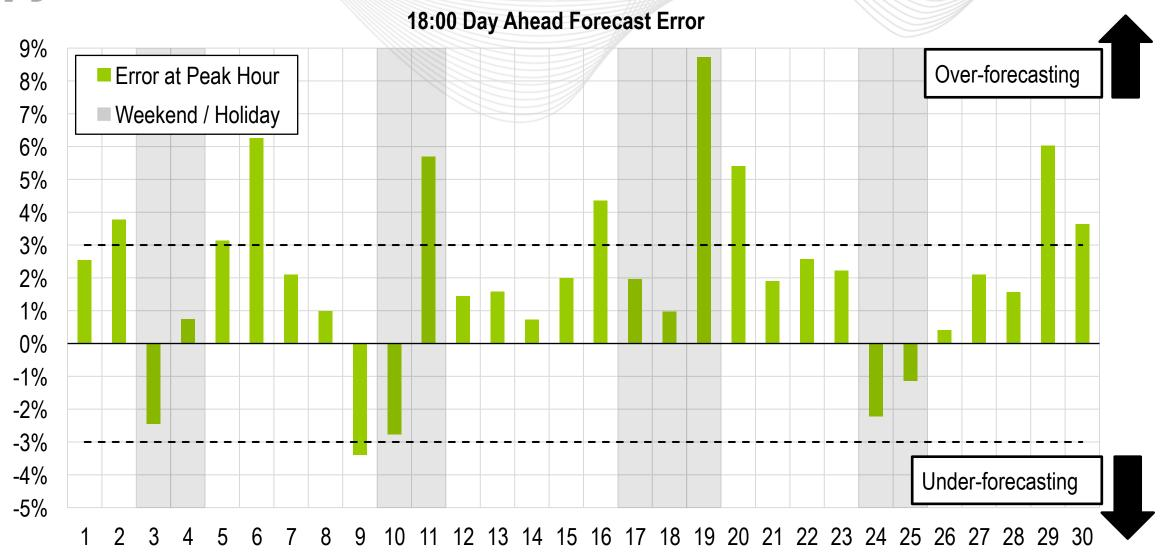


Average Load Forecast Error



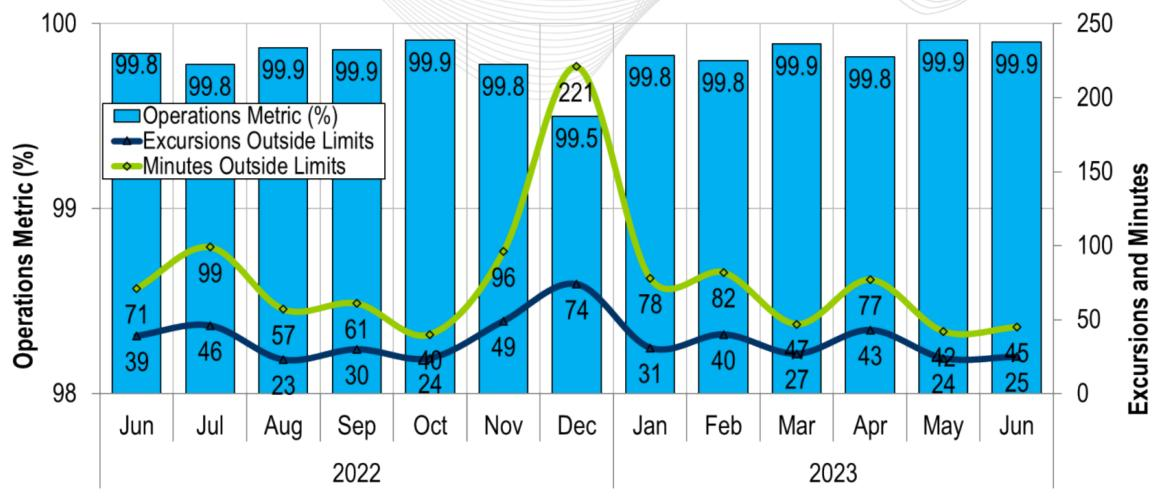


Daily Peak Forecast Error (June)





Monthly BAAL Performance Score



PJM's BAAL performance has exceeded the goal of 99% for each month in 2022 and 2023.



- 2 spinning events
- 2 Shared Reserve events
- The following Emergency Procedures occurred:
 - 1 Hot Weather Alert
 - 5 Post Contingency Local Load Relief Warnings

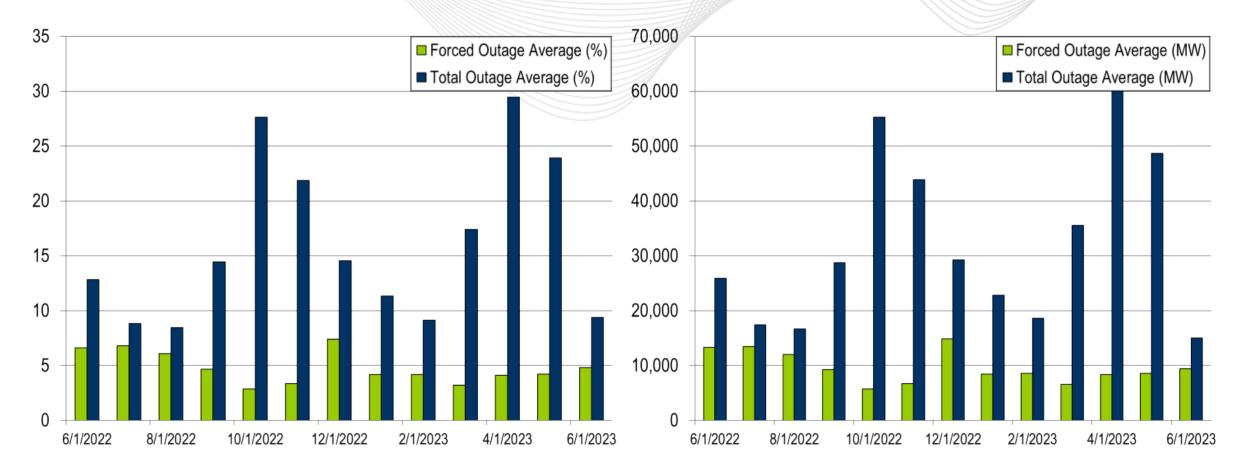


Shortage Case Approvals

• There are no approved shortage cases for the month of June 2023



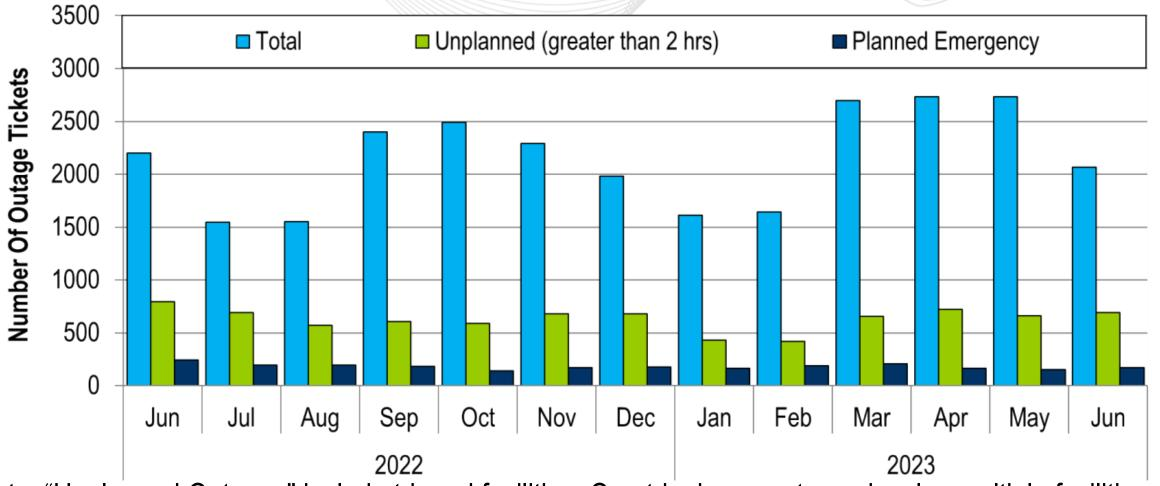
RTO Generation Outage Rate - Monthly



The 13-month average forced outage rate is 4.82% or 9,657 MW. The 13-month average total outage rate is 16.13% or 32,231 MW.



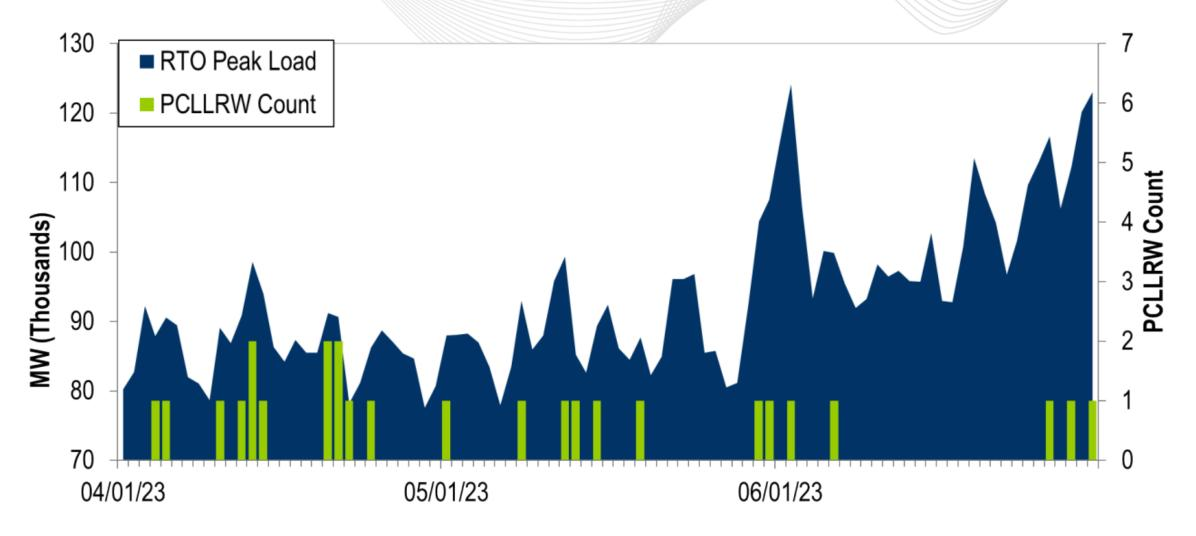
2021-2022 Planned Emergency, Unplanned, and Total Outages by Ticket



Note: "Unplanned Outages" include tripped facilities. One tripping event may involve multiple facilities.



PCLLRW Count Vs. Peak Load - Daily Values For 3 Months





Event	Date	Start Time	End Time	Duration	Region	Assigned (MW)	Response (MW)	Penalty (MW)
1	06/11/23	16:11:47	16:20:31	00:08:44	RTO	2962.2	2962.2	0.0
2	06/23/23	19:05:57	19:12:58	00:07:01	RTO	2998.2	2998.2	0.0

*Response is equal to Assigned for events with duration less than ten minutes



Presenter:

Stephanie Schwarz,

Stephanie.Schwarz@pjm.com

SME:

Ross Kelly,

Ross.Kelly@pjm.com

System Operations Report



Member Hotline

(610) 666 - 8980

(866) 400 - 8980

custsvc@pjm.com



Appendix

www.pjm.com | Public PJM©2023



Balancing Authority ACE Limit - Performance Measure

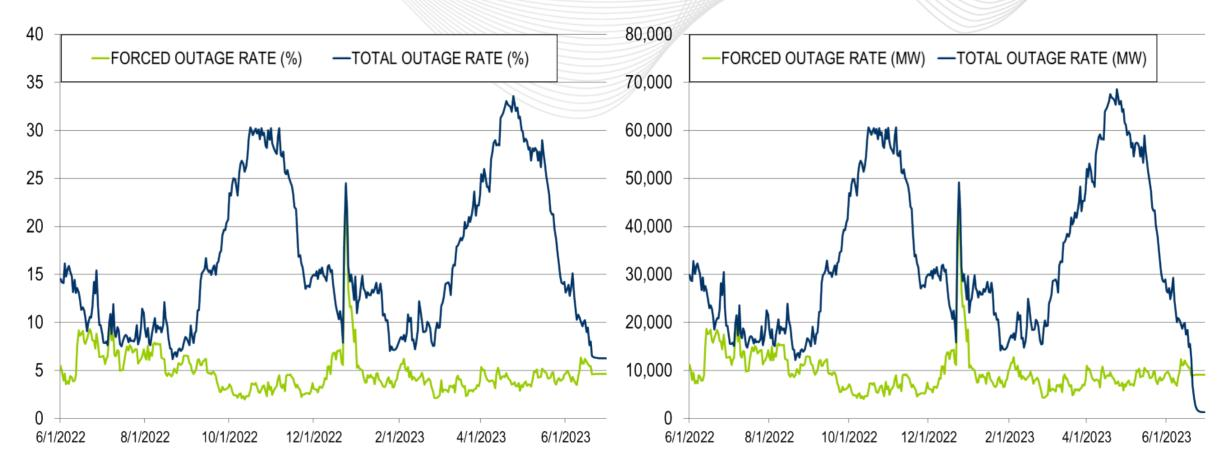
Goal Measurement: Balancing Authority ACE Limit (BAAL)

- The purpose of the new BAAL standard is to maintain interconnection frequency within a predefined frequency profile under all conditions (normal and abnormal), to prevent frequency-related instability, unplanned tripping of load or generation, or uncontrolled separation or cascading outages that adversely impact the reliability of the interconnection. NERC requires each balancing authority demonstrate real-time monitoring of ACE and interconnection frequency against associated limits and shall balance its resources and demands in real time so that its Reporting ACE does not exceed the BAAL (BAAL LOW or BAAL HIGH) for a continuous time period greater than 30 minutes for each event.
- PJM directly measures the total number of BAAL excursions in minutes compared to the total number of minutes within a month. PJM has set a target value for this performance goal at 99% on a daily and monthly basis. In addition, current NERC rules limit the recovery period to no more than 30 minutes for a single event.

www.pjm.com | Public PJM©2023



RTO Generation Outage Rate - Daily



The 13-month average forced outage rate is 4.82% or 9,657 MW. The 13-month average total outage rate is 16.13% or 32,231 MW.



PCLLRW Count Vs. Peak Load - Daily Values For 13 Months

