

Recent COVID-19 Load Impacts

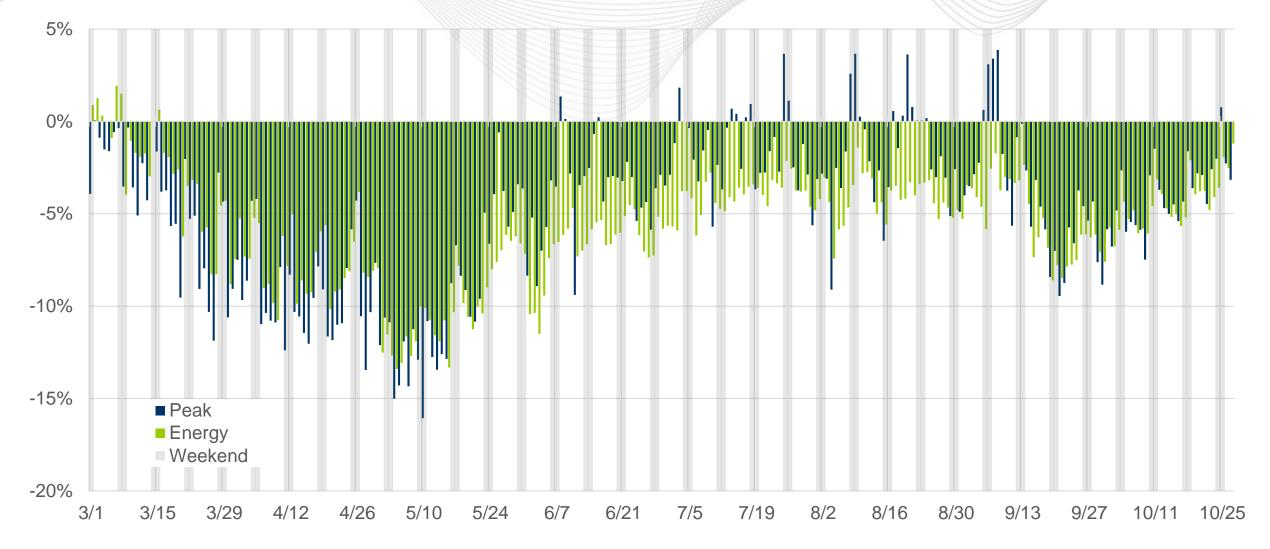
Andrew Gledhill, Senior Analyst Resource Adequacy Planning

Planning Committee November 4, 2020

www.pjm.com | Public PJM © 2020



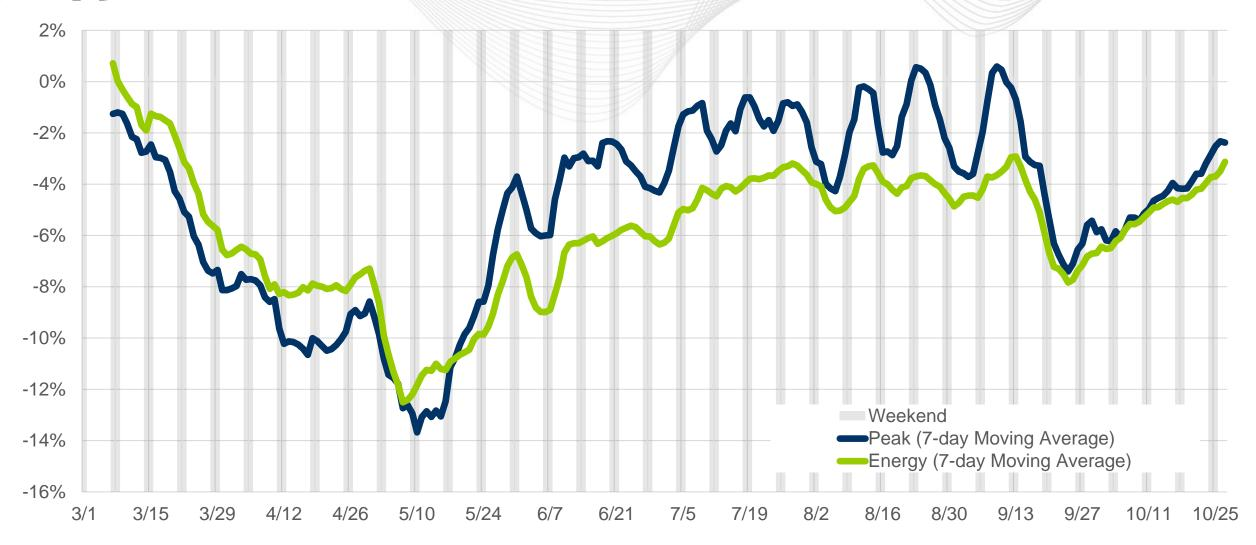
Estimated Impact of COVID-19 on Daily Peak and Energy



www.pjm.com | Public 2020



Estimated Impact of COVID-19 on Daily Peak and Energy



www.pjm.com | Public 9JM © 2020



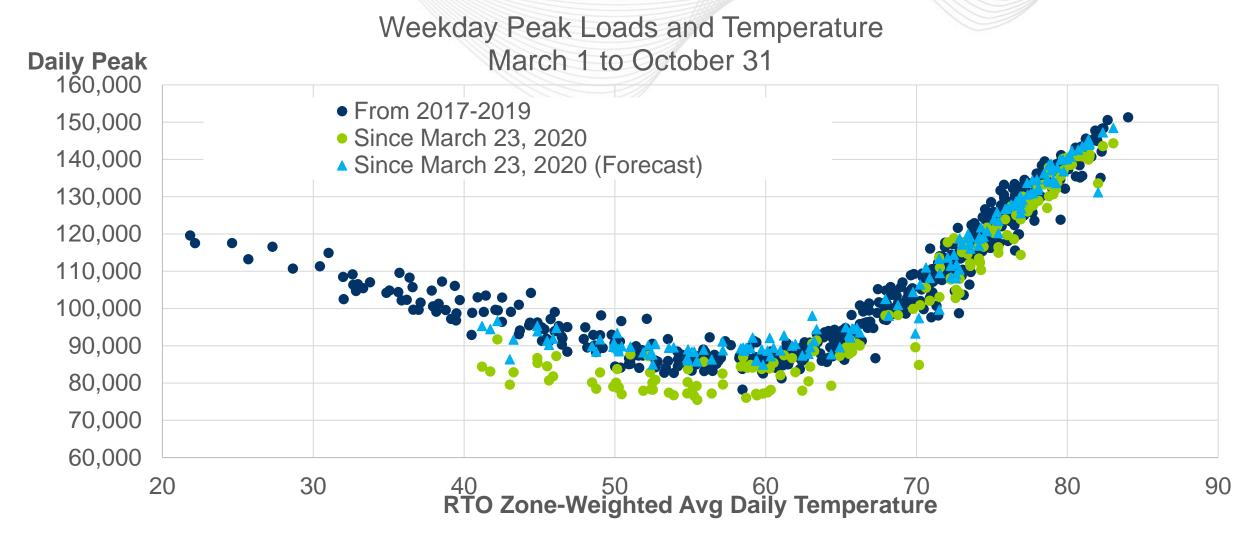
Observations on Impact of COVID-19 on Load

- Peak impacts had eased through the Summer, accelerated in early Fall as the impact of heightened weather sensitivity fades, and are now showing some signs of easing once more. July to August weekday impacts came in 1.9% less (~2,600 MW) than what we would have anticipated. Thus far in October, this figure stands at 4.6% (~4,150 MW) with more recent observations in the 2-4% range.
- Energy impacts show the same trend. July to August energy peaks were 4.1% and in October so far have been 4.4% with more recent observations in the 2-4% range.
- Consider these estimates to be a guide not a rule.

www.pim.com | Public PJM © 2020



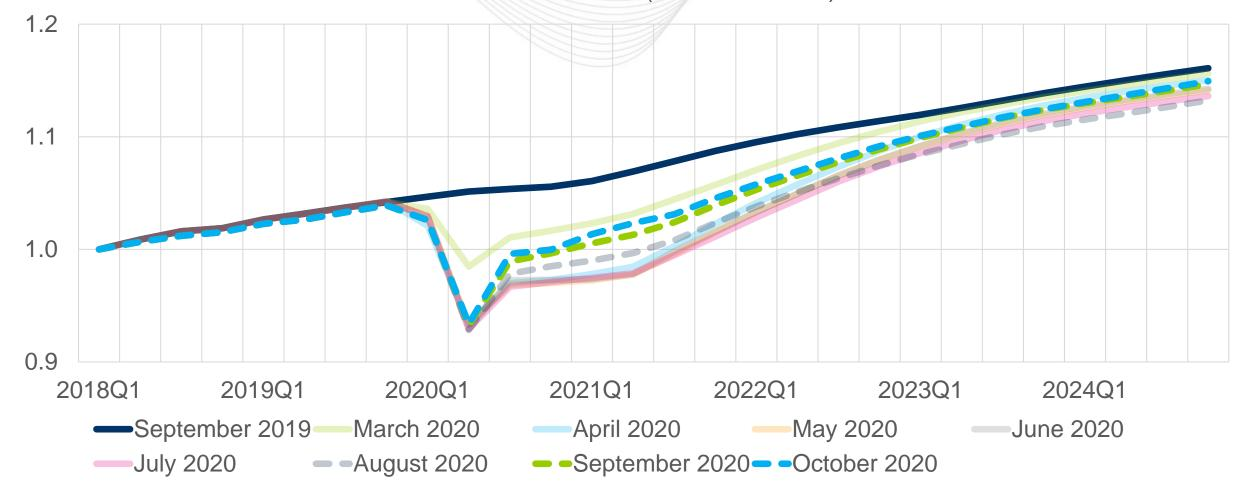
Impact of Weather





Moody's Analytics Economic Forecast U.S. Real Gross Domestic Product (2018Q1 = 1.0)

U.S. Real GDP (2018Q1 = 1.0)





Presenter:
Andrew Gledhill
andrew.gledhill@pjm.com

COVID-19 Load Impacts



Member Hotline

(610) 666 - 8980

(866) 400 - 8980

custsvc@pjm.com